

Circular Animations

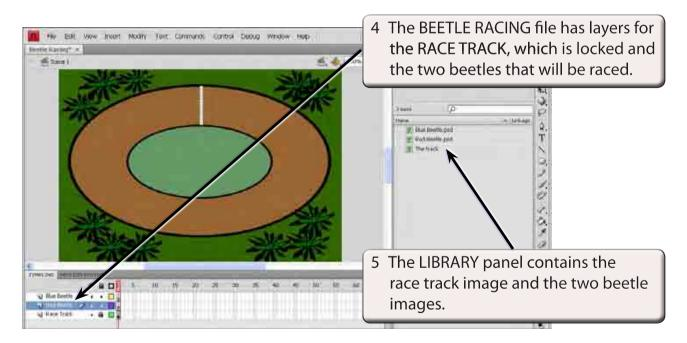
Animations that involve objects orbiting around a point can be done using fixed points, but when you want objects to orbit in a circular motion, their motion paths need to be adjusted. To illustrate this, a beetle race animation will be created. The race track and the beetles have been prepared for you.

Loading the Prepared File

- 1 Load Flash and click on the OPEN button, or close the current file and click on the OPEN button.
- 2 Access the FLASHcs4 SUPPORT FILES, open the CHAPTER 9 folder and load the file:

Beetle Racing

3 Open the LIBRARY panel.



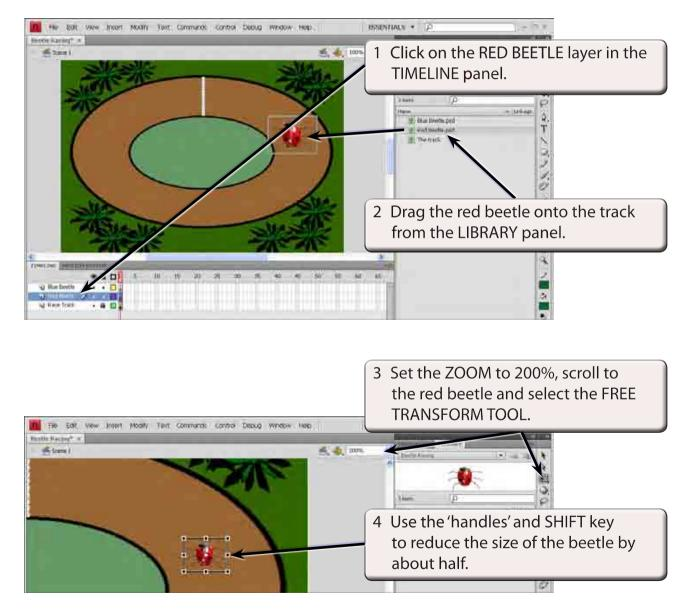
6 Use SAVE AS from the FILE menu to save the file in your STORAGE folder under the name:

Beetle Racing

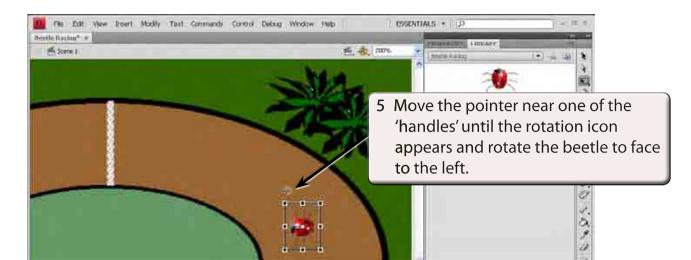
Converting the Beetles to Symbols

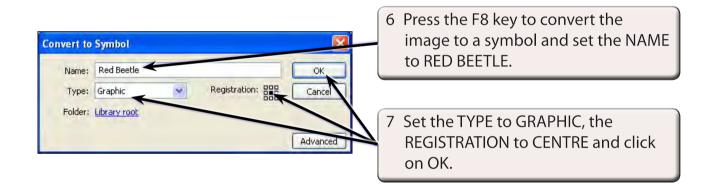
The two beetles in the LIBRARY panel are bitmap images. In order to animate them efficiently they need to converted to symbols.

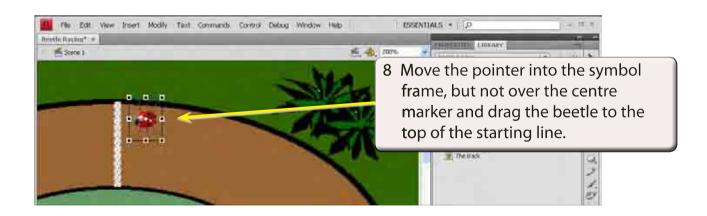
A The Red Beetle



NOTE: The SHIFT key keeps the proportions of the beetle in tact.







- NOTE: i Be careful not to drag the centre registration marker of the symbol. If you do, press CTRL+Z or COMMAND+Z to undo the move.
 - ii You have two red beetle items in the LIBRARY panel. The symbol is a copy of the bitmap image. If you delete the bitmap image the symbol will be an empty frame.

B The Blue Beetle

