Text Formatting



You can create a variety of different text effects using Flash. This ranges from standard text formatting through to detailed text animation. The PROPERTIES panel has all the text formatting options.

Creating Text

When using text within Flash you have all the fonts in the computer's system available to you. However, those fonts may not be available on the user's computer. Therefore, it is advisable to use fonts from regular font families.

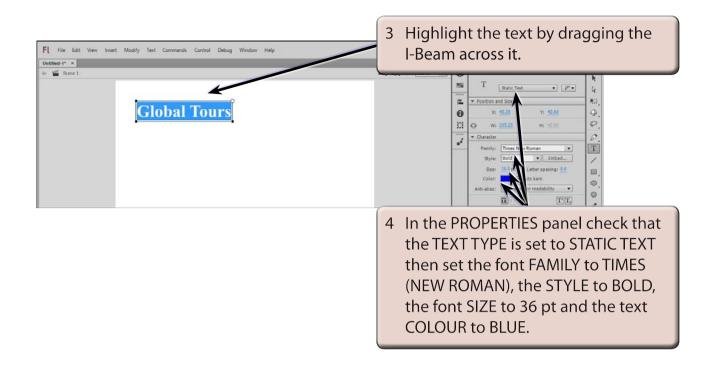
For example:

The SANS SERIF font family includes Arial, Helvetica, Verdana. The SERIF font family includes Times, Times New Roman, Century Schoolbook.


1 Load Flash or close the current file and create a NEW ACTIONSCRIPT 3.0 file

	2 Select the TEXT TOOL, click the I-Beam near the top left of the stage and enter:
FI File Edit View Insert Modily Text Commands Control Debug Window Help	Global Tours
Untitled-1* *	
Global Tours	Win A: 0 T Balls Fill

NOTE: If you use fonts that are unusual and possibly not in a user's system, it is best to use the EMBED button in the PROPERTIES panel to embed the font in the animation. This does increase the size of the file a little, but it ensures that the font is not replaced by a different font from the user's system.



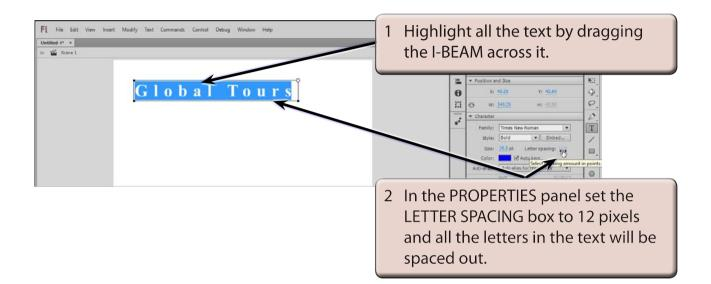
- NOTE: i The text SIZE can be entered by clicking in the SIZE box in the PROPERTIES panel and entering the required size or by dragging the bottom border of the SIZE box.
 - ii There are 3 types of text. STATIC which is used in normal Flash animations, DYNAMIC which can change within an animation, for example the scores from a computer game, and INPUT where the user is asked to enter text from the animation. DYNAMIC and INPUT text are used in conjunction with ActionScript code.



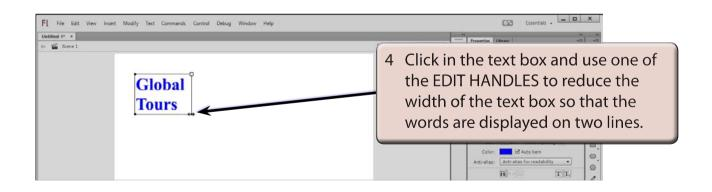


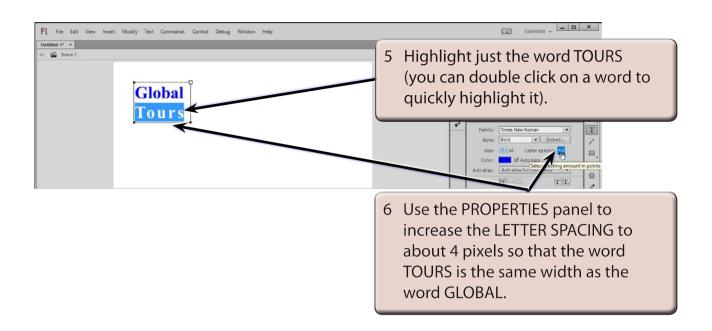
Character Spacing

You can control the character spacing in all the text or just on selected letters.



3 Return the LETTER SPACING to 0.





Selectable Text

You can allow text from a Flash file to be copied and pasted within a web site. This might be useful if you are providing information on a web site that others may wish to use. Only a whole text box can be made selectable, not individual words.

