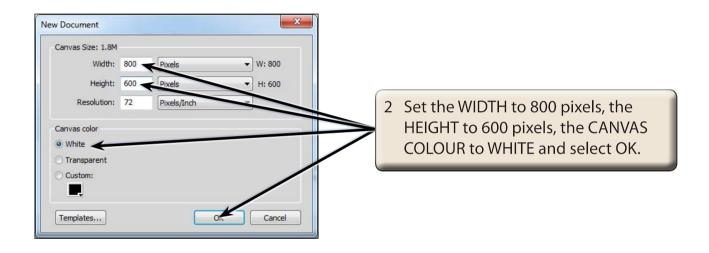
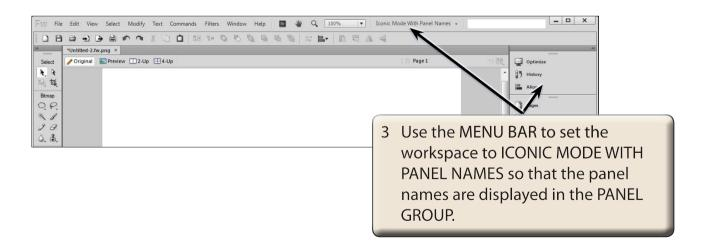
Using Text

Text can be included in FireWorks documents. This text can be formatted, have effects applied to it and set to flow along a path.

Starting the Document

1 Load Adobe FireWorks CS6 or close the current documents then select FIREWORKS DOCUMENT from the CREATE NEW section of the FIREWORKS WELCOME screen.

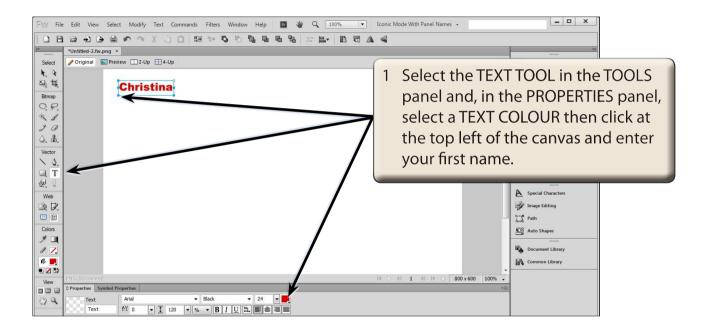




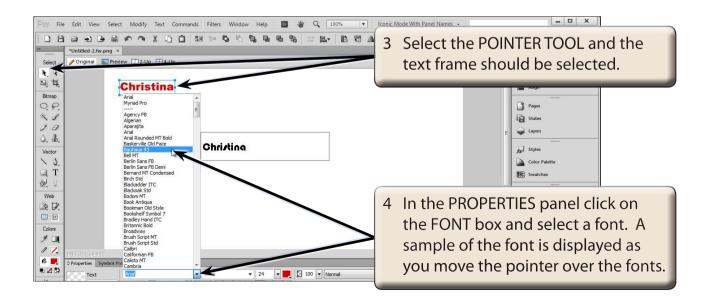
Entering Text

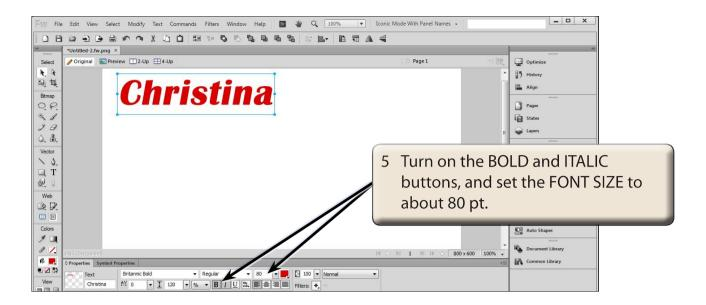
There are two types of text in FireWorks, POINT TEXT where you click on the canvas and type, and AREA TEXT where you define the width of the text frame.

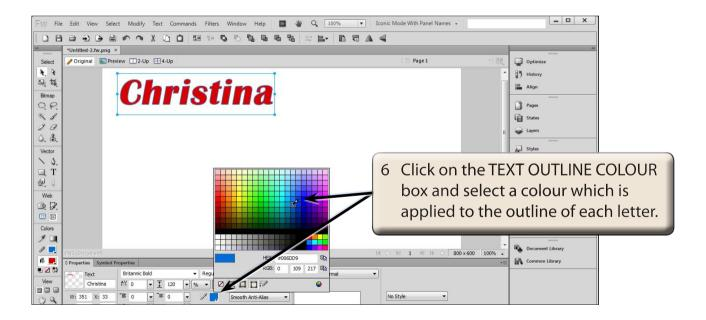
A Point Text



2 The PROPERTIES panel contains most of the standard formatting tools for the text.







NOTE: Fonts usually have set styles built into them. These styles can be applied from the FONT STYLES box in the PROPERTIES panel.

