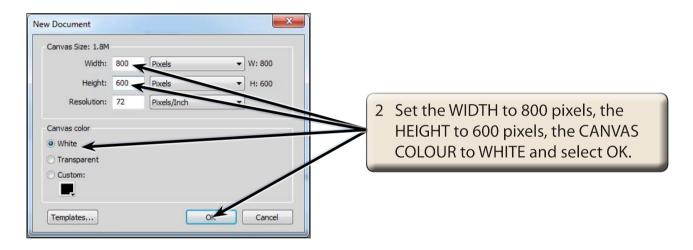
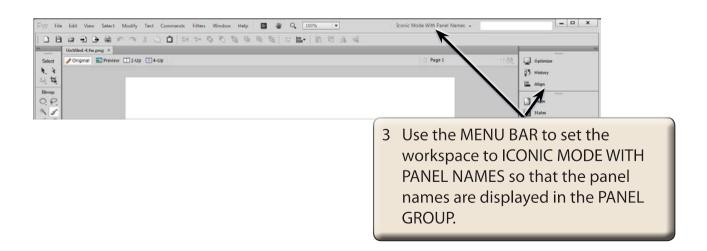
Using Vector Shapes

FireWorks provides basic vectors shapes such as rectangle, ellipses and polygons. It also provides a range of auto vector shapes such as stars, spirals, rounded rectangles, etc. These shapes can be modified to create different shapes.

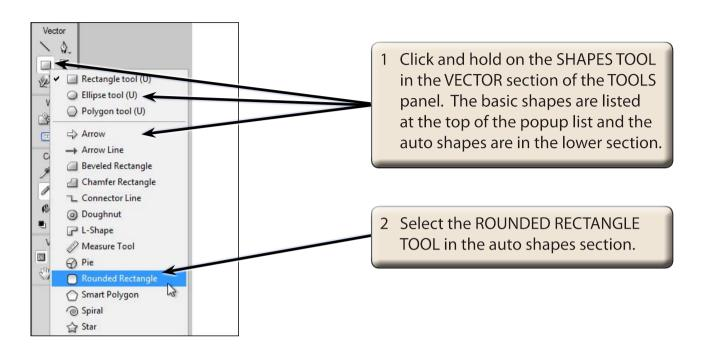
Starting the Document

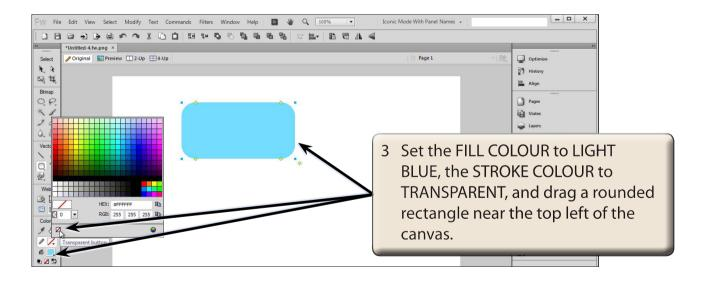
Load Adobe FireWorks CS6 or close the current documents then select FIREWORKS DOCUMENT from the CREATE NEW section of the FIREWORKS WELCOME SCREEN.





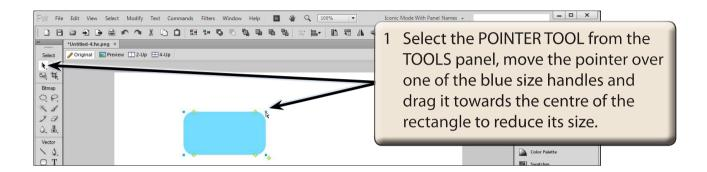
Drawing an Auto Vector Shape



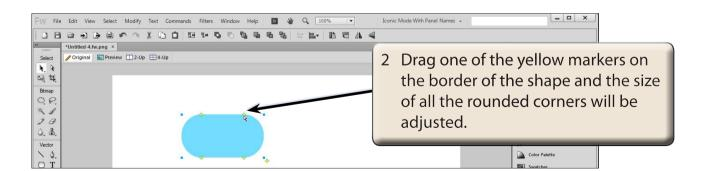


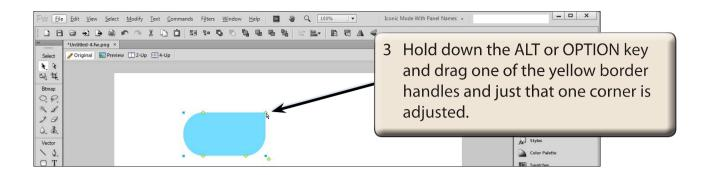
The Auto Shape Handles

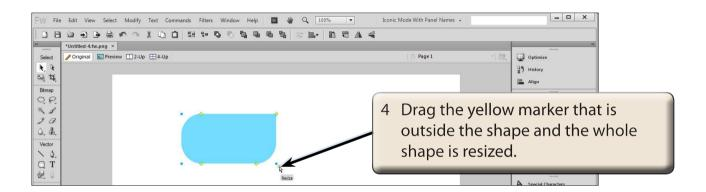
Auto Shapes have the blue size handles that are present when you select Basic Shapes, but they also have a set of yellow diamond shaped handles which can be used to make adjustments to the Auto Shape.



- NOTE: i The blue size handles on Auto Shapes work in exactly the same way as you have used for Basic Shapes, such as resizing a rectangle.
 - ii If you hold down the SHIFT key as you drag a size handle, the proportions of the shape are maintained.







Rotating Shapes

Shapes can be easily rotated or flipped horizontally or vertically.

